
# Imagine your world without packages







## Luxer Room

**Specifications Overview** 

## Luxer Room

Add controlled access to any package room for an affordable and scalable solution.



#### **FLEXIBLE**

Accept oversized, overflow, & perishable deliveries.



#### **FUTURE-PROOF**

Easily manage increases & fluctuations in delivery volume.



#### **SECURE**

Controlled access with 24/7 surveillance, video research, & support.

#### LUXER ONE PROVIDES

- · Controlled access electronics for package room.
- · Two touchscreens and two wall mounts.
- Two surveillance cameras with 10 days recorded
- · Video research with 24/7 continuous support.

#### **BUILDING PROVIDES**

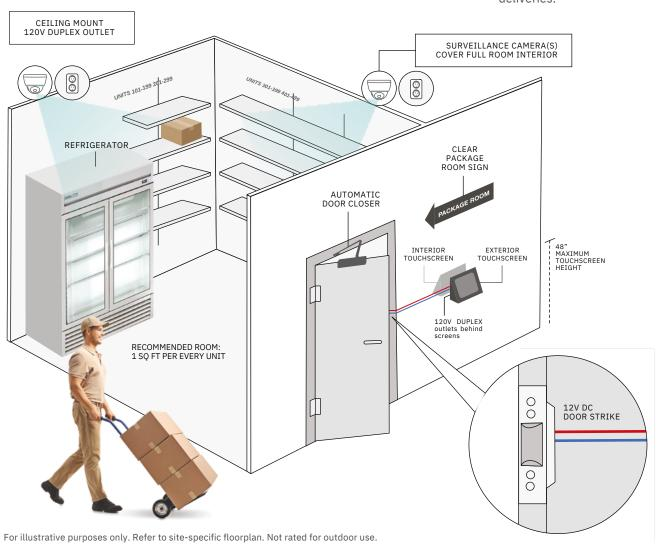
- Dedicated single-door access room: 10' x 15' recommended for an average 300-unit property.
- · 12V DC door strike.
- 120V duplex power outlets at wall touchscreen and camera locations.
- · Internet via Ethernet cable.
- · Signage and shelving organized by unit number.
- · Auto-locking door handle that remains unlocked on the inside.

#### **REQUIRED**

·"Store room" function door handle, or similar functionality.

#### RECOMMENDED

- · Automatically closing metal door.
- · Motion sensor-lighting.
- · Refrigerator inside package room for perishable deliveries.
- · One additional camera near the room entrance.
- · Sign inside the package room stating,
- "This room is under video surveillance".





### Touchscreen Details ROOM EXTERIOR TOUCHSCREEN HOUSING MAXIMUM INSTALLATION OPPOSITE SIDE HEIGHT 48" OF WALL 12V DC ELECTRONIC ROOM INTERIOR TOUCHSCREEN HOUSING DOOR STRIKE 0 11.09" 120V DUPLEX (00 POWER OUTLET 4" DEPTH 13.00" DOOR STRIKE LIVE ETHERNET ETHERNET LINK CONTROL WIRES CABLE CABLE CONNECTING **TOUCHSCREENS**

For illustrative purposes only. Refer to site-specific floorplan.

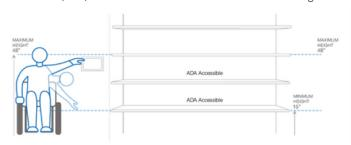
## How to Configure Your Package Room

Our package management experts will guide you to the perfect package room.



#### DESIGNED FOR UNIVERSAL ACCESS

Luxer One's touchscreen installation complies fully with the Americans with Disabilities Act of 1990 (ADA) and 2010 ADA Standards for Accessible Design.



The top of the touch screen is placed below 48°. Luxer One recommends ADA-compliant shelving heights. Residents can manage ADA options in their account.

#### WHAT MAKES LUXER ROOM UNIQUE



Uses any existing room in your property Up and running in 1 day



Saves 30% over locker installs 40% capacity in the same space



Allows for ample space as package volume increases over time





Removes interruptions for on-site staff resulting in up to 4 hours in time savings per day





